

TECHNISCHE UNIVERSITÄT BERGAKADEMIE FREIBERG

Die Ressourcenuniversität. Seit 1765.



Pyroelektrische Funktionsmaterialien für Energie- und Stoffwandlung



Mit Kristallphysik zum Zukunftskonzept elektrochemischer Energiespeicher

COMSOL MULTIPHYSICS® SIMULATION OF ENERGY CONVERSION AND STORAGE CONCEPTS BASED ON OXIDE CRYSTALS

C. Cherkouk^{a,*}, M. Zschornak^a, J. Hanzig^a, M. Nentwich^a, F. Meutzner^a, M. Ureña de Vivanco^a, T. Leisegang^b, D. C. Meyer^a

^aInstitute of Experimental Physics, Technische Universität Bergakademie Freiberg, Leipziger Straße 23, 09596 Freiberg, Germany ^bFraunhofer-Technologiezentrum Halbleitermaterialien, Am-St.-Niclas-Schacht 13, 09599 Freiberg, Germany

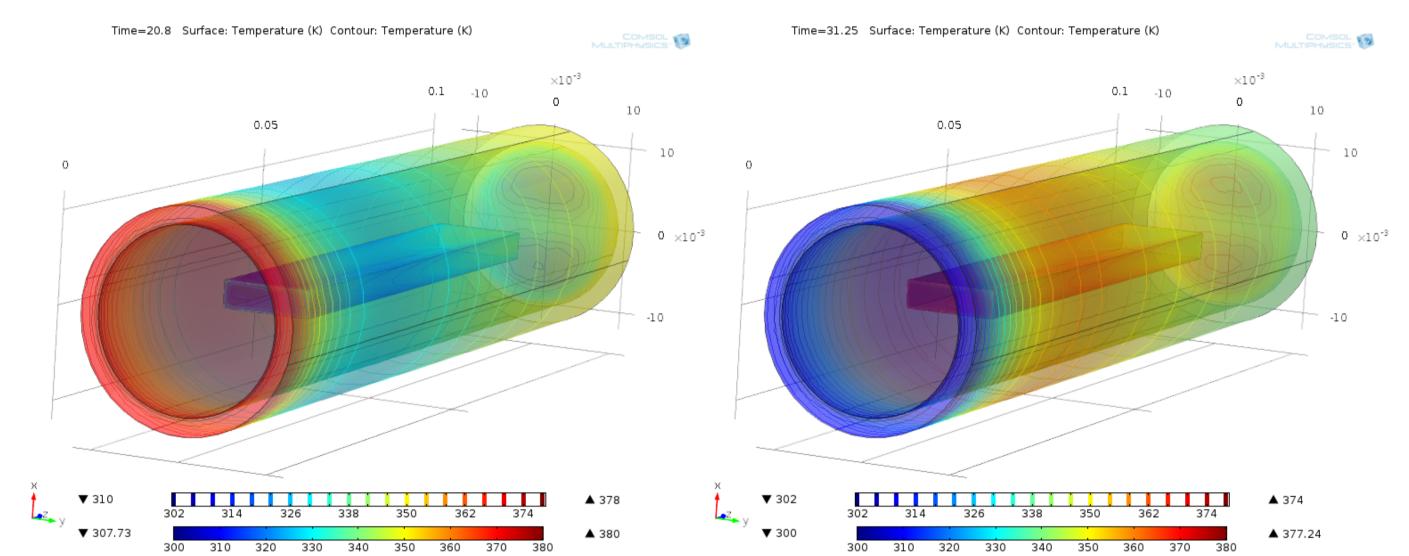
Background



Introduction

A mathematical model based on a finite element method (FEM) is presented as an initial approach for a system converting waste heat energy intc chemical energy. This system consists of a pyroelectric LiNbO₃ plate placec into a cylinder which undergoes a laminar water flow with an appropriate periodic heat source. It solves the heat transfer equation in non-isothermal flow, where the density of process fluid varies in the presence of an inhomogeneous temperature field T(r,t) in space r and time t. In addition, a pyroelectric current and the resulting polarization are calculated. The harvested energy can be used for pyrocatalytic water splitting, which in turn can be utilized for electricity generation from fuel cells.

Heat transfer equation



Pyroelectricity

- Heating cycle starts (i) by increasing the temperature to value $T_{\rm H}$.
- Polarization decreases. Charge/current generation (ii).
- Cooling cycle starts (iii) by decreasing the temperature to value T_{κ} .
- Polarization of the crystal increases. Current generation (iv).

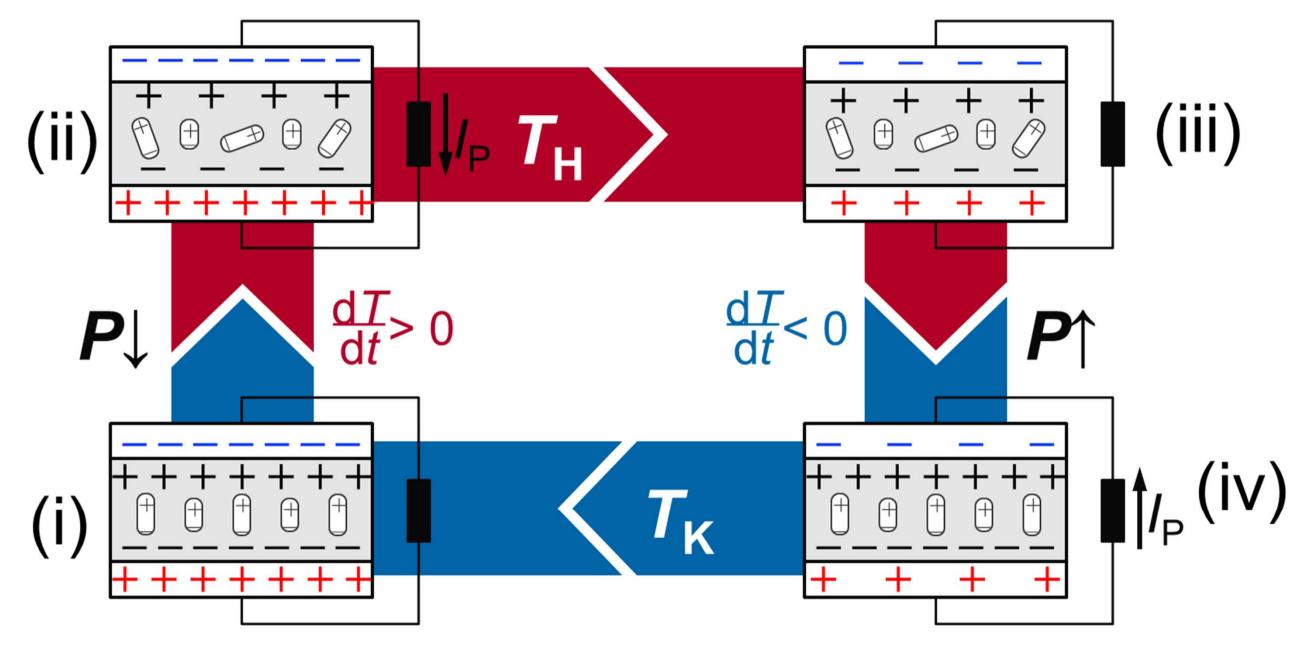


Figure 3: 3D-model of the temperature distribution T(r,t) after the cooling cycle (left) and the heating cycle (right). The periodic heat source is placed in the direction of the flow (front of the image).

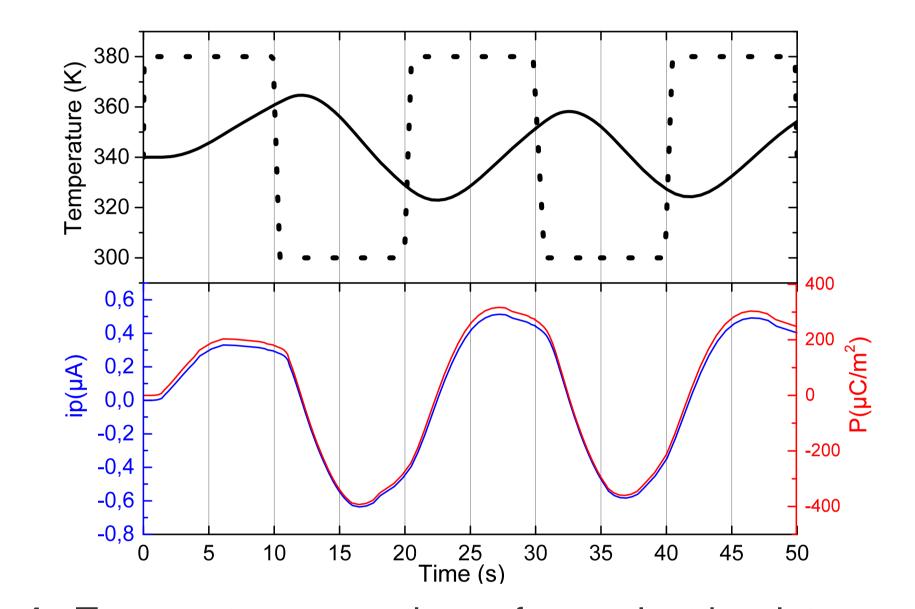


Figure 1: Surface charge generation due to the change of the spontaneous polarization during heating and cooling cycle of the pyroelectric material (© by Clemens Forman).

Computational Methods

FEM was utilized using the COMSOL Multiphysics® code. The conjugate heat transfer interface contains the fully compressible formation of the continuity equation (1) and momentum equation (2) as well as the heat transfer in solid equation (3):

$$\frac{\partial \rho}{\partial t} + \nabla(\rho \boldsymbol{u}) = 0 \tag{1}$$

$$\rho \frac{\partial \boldsymbol{u}}{\partial t} + \rho \boldsymbol{u} \cdot \nabla \boldsymbol{u} = -\nabla p + \boldsymbol{F}$$

$$\rho C_p \left(\frac{\partial T}{\partial t} + (\boldsymbol{u} \cdot \nabla)T\right) = -(\nabla \cdot q) - \boldsymbol{Q} \tag{3}$$

Where ρ is the density, u is the velocity, p is the pressure, F is the body force vector, C_p is the specific heat capacity, q is the heat flux by conduction and Q is the viscous heating of the periodic heat source (frequency of 50 mHz, $T_{\rm min} = 300$ K, $T_{\rm max} = 380$ K and ambient temperature $T_{\rm amb} = 340$ K). Material properties of LiNbO₃ are used for all simulations.

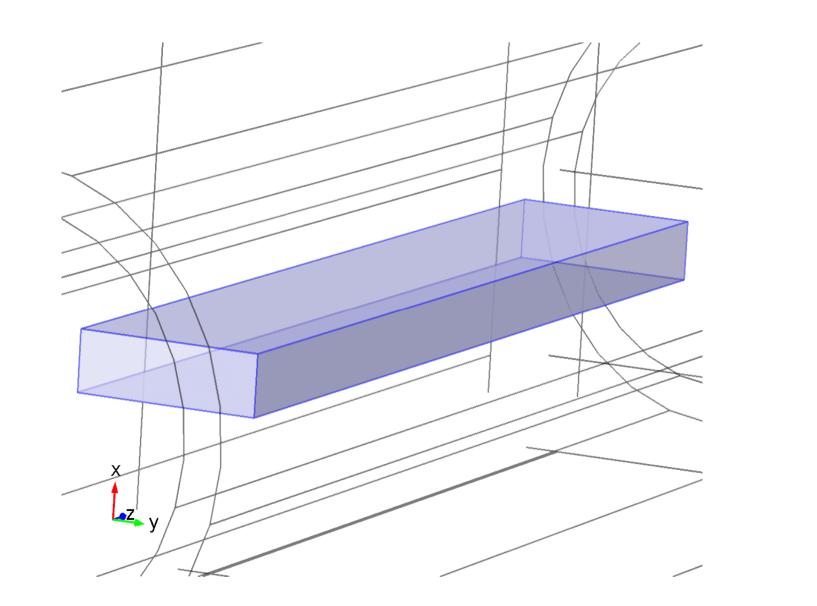


Figure 4: Temperature over time of pyroelectric plate compared to the temperature profile of the heat source (dotted line), calculated pyroelectric current lp (blue) and polarization P (red)

Application: Water splitting/fuel cell

$$\begin{array}{l} 2H_2 0 \leftrightarrow 2H_2 + O_2 \\ \hline For \ U = 10^3 \ V: \\ N_{H_2} = \frac{A \ \Delta P}{2e_0} = \frac{Q}{2e_0} = 7 \cdot 10^{11} \ (\approx 10^{-9} \ \mathrm{mol} \ \approx 10^{-7} \mathrm{l} \) \ \mathrm{per \ cycle} \end{array}$$

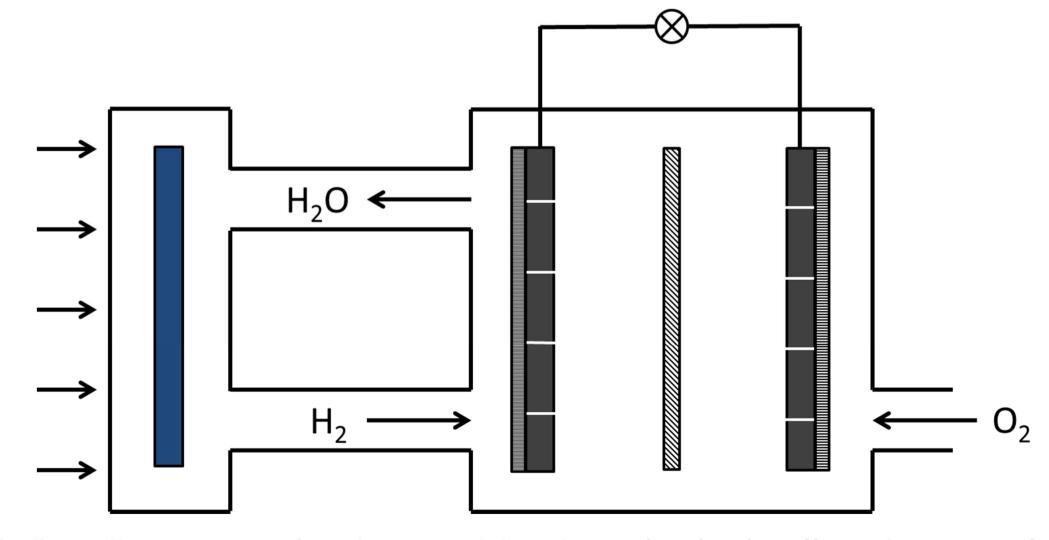


Figure 5: Pending patent for the combination of a fuel cell and a pyroelectric material as a concept for a new energy storage device.

Figure 2: 3D-model of the LiNbO₃ (d = 2 mm) as pyromaterial plate placed into a cylinder undergoing a laminar water flow

Conclusion

A system converting heat energy into chemical energy is modelled by COMSOL Multiphysics[®]. It solved the heat transfer equation in solid undergoing a laminar water flow using a periodic heat source. The temperature distribution equation T(r, t) was used to estimate the pyroelectric current and the polarization of the pyromaterial. This simple model can be used for modeling of electric field and the potential difference between the top and the bottom of the pyromaterial plate. The produced voltage can be applied for pyrocatalytic water splitting for H₂ production from fuel cells, for instance.

