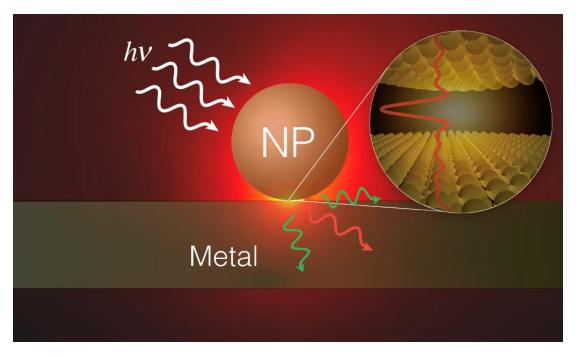


COMSOL Simulations to Study Nonlocal Properties of an Au Nanoshell using Quantum Hydrodynamic Theory



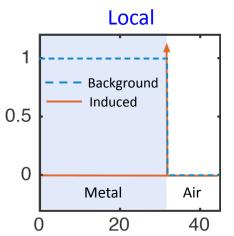
M. Khalid and C. Ciracì

- Purely classical theories fail to describe optical response of very small plasmonic nanoparticles or nearly touching plasmonic components.
- QHT provides an excellent method to study both nearfield and far-field properties of multiscale plasmonic systems.
- QHT can accurately and efficiently describe:
 - Plasmon resonances



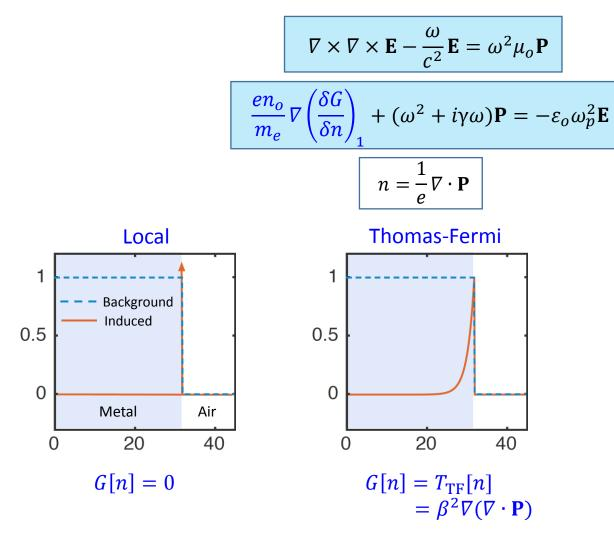
- Electron spill-out
- Retardation effects

$$\nabla \times \nabla \times \mathbf{E} - \frac{\omega}{c^2} \mathbf{E} = \omega^2 \mu_o \mathbf{P}$$
$$(\omega^2 + i\gamma\omega)\mathbf{P} = -\varepsilon_o \omega_p^2 \mathbf{E}$$
$$n = \frac{1}{e} \nabla \cdot \mathbf{P}$$



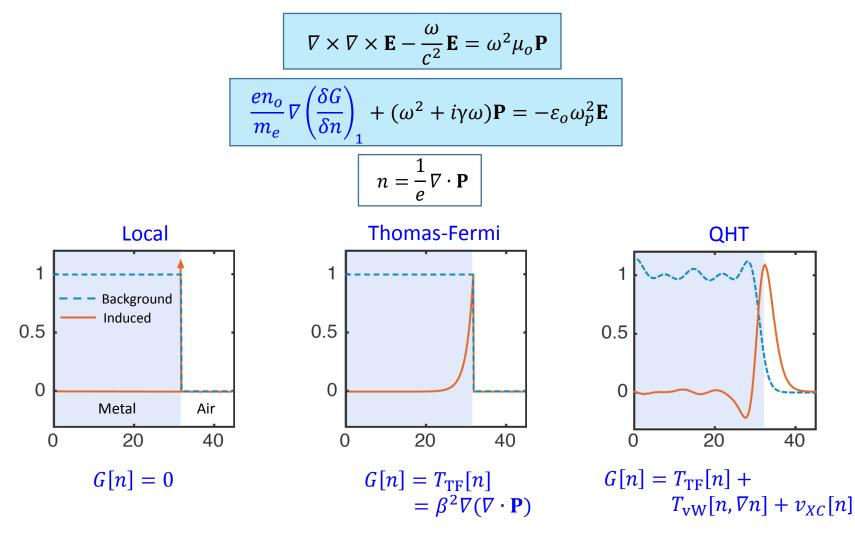
C. Ciracì and F. D. Sala, Phys. Rev. B 93, 205405 (2016).





C. Ciracì and F. D. Sala, Phys. Rev. B 93, 205405 (2016).





C. Ciracì and F. D. Sala, Phys. Rev. B 93, 205405 (2016).



Weak Form

$$\frac{en_o}{m_e}\nabla\left(\frac{\delta G}{\delta n}\right)_1 + (\omega^2 + i\gamma\omega)\mathbf{P} = -\varepsilon_o\omega_p^2\mathbf{E}$$

• By multiplying the above equation with the test function $\widetilde{\mathbf{P}}$ and integrating by parts gives the following weak form:

$$\int -\frac{n_o e}{m_e} \left(\frac{\delta G}{\delta n}\right)_1 (\nabla \cdot \widetilde{\mathbf{P}}) + \left[(\omega^2 + i\gamma\omega)\mathbf{P} + \varepsilon_o \omega_p^2 \mathbf{E}\right] \cdot \widetilde{\mathbf{P}} dV = 0$$

 It allows us to avoid calculating the gradient of the energy functional and the derivatives are distributed over the test function.

•
$$G[n] = T_{\text{TF}}[n] + T_{\text{vW}}[n, \nabla n] + v_{XC}[n].$$

$$\left(\frac{\delta T_{\rm vW}}{\delta n}\right)_1 = (E_h a_0^2) \frac{1}{4} \left[\frac{\nabla n_0 \cdot \nabla n_1}{n_0^2} + \frac{\nabla^2 n_0}{n_0^2} n_1 - \frac{|\nabla n_0|^2}{n_0^3} n_1 - \frac{\nabla^2 n_1}{n_0}\right]$$


• $T_{\rm vW}$ contains second order derivatives. We introduce a working variable **F**, as:

$$\mathbf{F} = \nabla n \qquad \qquad \Rightarrow \qquad \qquad \nabla \cdot \mathbf{F} = \nabla^2 n$$



Axisymmetry

- Macroscopic plasmonic systems with subnanometer gaps: a multiscale problem.
- Full 3D implementation of such systems is computationally extremely demanding.
- Exploiting symmetry of the structures makes the task much easier.
- All fields can be decomposed in terms of azimuthal mode number, $m \in \mathbb{Z}$. For a vector field **v**:



$$\mathbf{v}(\rho,\phi,z) = \sum_{m\in\mathbb{Z}} \mathbf{v}^{(m)}(\rho,z) \, e^{-im\phi}$$

• This method is termed as 2.5D formulation and its advantage is that an $N_{\rho} \times N_z \times N_{\phi}$ sized problem reduces to a problem of size $N_{\rho} \times N_z$.

3D problem reduces to $(2m_{\max} + 1)$ 2D problems.

C. Ciracì et. al., Opt. Express, 21, 9397 (2013).



Numerical Implementation

Thus, the final system of equations to solve for the unknown variables **E**, **P** and **F** takes the expressions:

$$2\pi \int (\nabla \times \mathbf{E}^{(m)}) \cdot (\nabla \times \tilde{\mathbf{E}}^{(m)}) - (k_o^2 \mathbf{E}^{(m)} + \mu_o \omega^2 \mathbf{P}^{(m)}) \cdot \tilde{\mathbf{E}}^{(m)} \rho d\rho dz = 0$$

$$2\pi \int -\frac{n_o e}{m_e} \left(\frac{\delta G}{\delta n}\right)_1^{(m)} \left(\nabla \cdot \widetilde{\mathbf{P}}^{(m)}\right) + \left[(\omega^2 + i\gamma\omega)\mathbf{P}^{(m)} + \varepsilon_o \omega_p^2 \mathbf{E}^{(m)}\right] \cdot \widetilde{\mathbf{P}}^{(m)} \rho d\rho dz = 0$$

$$2\pi \int - (\nabla \cdot \mathbf{P}^{(m)})(\nabla \cdot \tilde{\mathbf{F}}^{(m)}) - e\mathbf{F}^{(m)} \cdot \tilde{\mathbf{F}}^{(m)}\rho d\rho dz = 0$$

Maxwell Equations and the polarization equations are written according to the following definitions:

$$\nabla \cdot \mathbf{v}^{(m)} \coloneqq \left(\frac{1}{\rho} + \frac{\partial}{\partial \rho}\right) v_{\rho}^{(m)} - \frac{im}{\rho} v_{\phi}^{(m)} + \frac{\partial}{\partial \rho} v_{z}^{(m)}$$
$$\nabla \times \mathbf{v}^{(m)} \coloneqq \hat{\rho} \left(-\frac{\partial v_{\phi}^{(m)}}{\partial z} - \frac{im}{\rho} v_{z}^{(m)}\right) + \hat{\phi} \left(\frac{\partial v_{\rho}^{(m)}}{\partial z} - \frac{\partial v_{z}^{(m)}}{\partial \rho}\right) + \hat{z} \left(\frac{v_{\phi}^{(m)}}{\rho} - \frac{\partial v_{\phi}^{(m)}}{\partial \rho} + \frac{im}{\rho} v_{z}^{(m)}\right)$$



Numerical Implementation

τιτιιτο

CNOLOGIA

Thus, the final system of equations to solve for the unknown variables **E**, **P** and **F** takes the expressions:

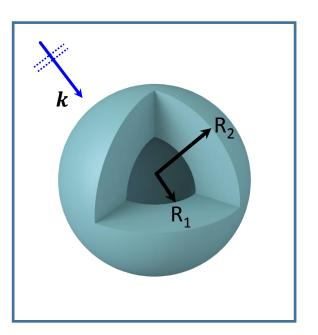
$$2\pi \int (\nabla \times \mathbf{E}^{(m)}) \cdot (\nabla \times \tilde{\mathbf{E}}^{(m)}) - (k_o^2 \mathbf{E}^{(m)} + \mu_o \omega^2 \mathbf{P}^{(m)}) \cdot \tilde{\mathbf{E}}^{(m)} \rho d\rho dz = 0$$

$$2\pi \int -\frac{n_o e}{m_e} \left(\frac{\delta G}{\delta n}\right)_1^{(m)} \left(\nabla \cdot \widetilde{\mathbf{P}}^{(m)}\right) + \left[\left(\omega^2 + i\gamma\omega\right)\mathbf{P}^{(m)} + \varepsilon_o \omega_p^2 \mathbf{E}^{(m)}\right] \cdot \widetilde{\mathbf{P}}^{(m)} \rho d\rho dz = 0$$

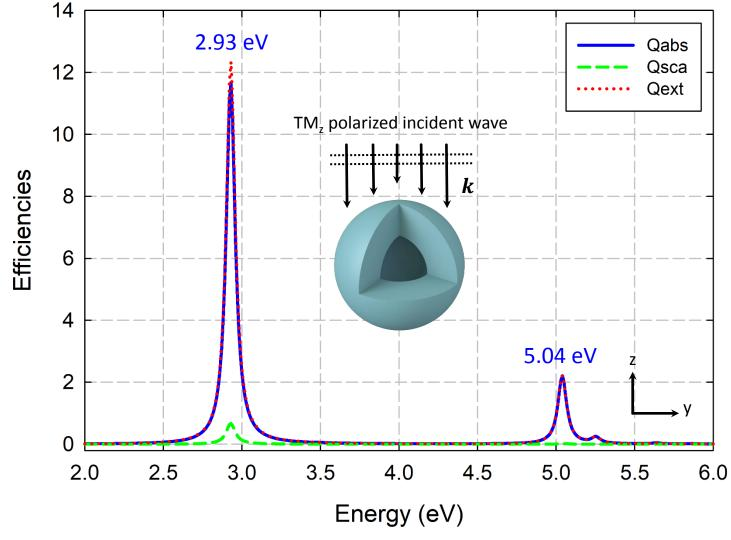
$$2\pi \int - (\nabla \cdot \mathbf{P}^{(m)})(\nabla \cdot \tilde{\mathbf{F}}^{(m)}) - e\mathbf{F}^{(m)} \cdot \tilde{\mathbf{F}}^{(m)}\rho d\rho dz = 0$$

- For specific cases, the cylindrical harmonic expansion converges rapidly and therefore it can be truncated at a relatively small $m = m_{max}$ (For subwavelength structures $m_{max} < 3$).
- A parity condition relating positive and negative azimuthal number exists which further reduces the computational load by a factor of 2.
- Thus, reducing extremely large computational load in terms of memory and processing time.

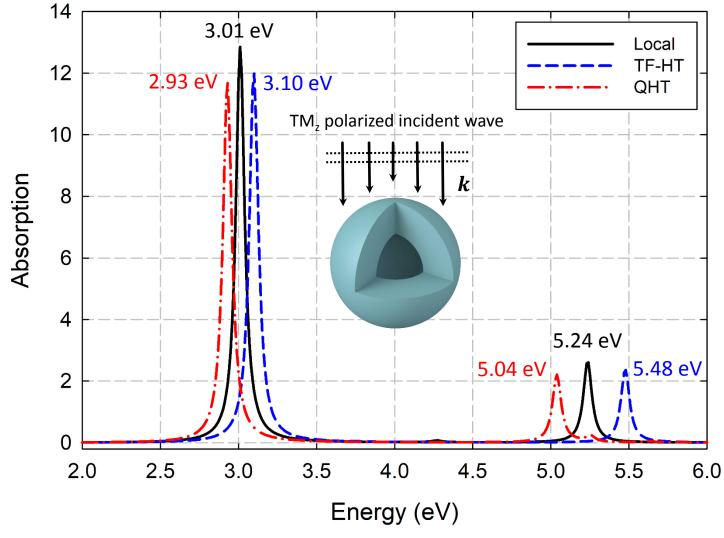
- By using the Quantum Hydrodynamic Theory we study the optical properties of plasmonic nanoshells with vacuum core placed in vacuum.
- The nanoparticle with inner radius $R_1=2nm$ and outer radius $R_2=3.72nm$ is modeled with a Drude dielectric function.
- We investigate the nanoparticle under plane wave excitation by using the FEM implementation based on 2.5D technique.



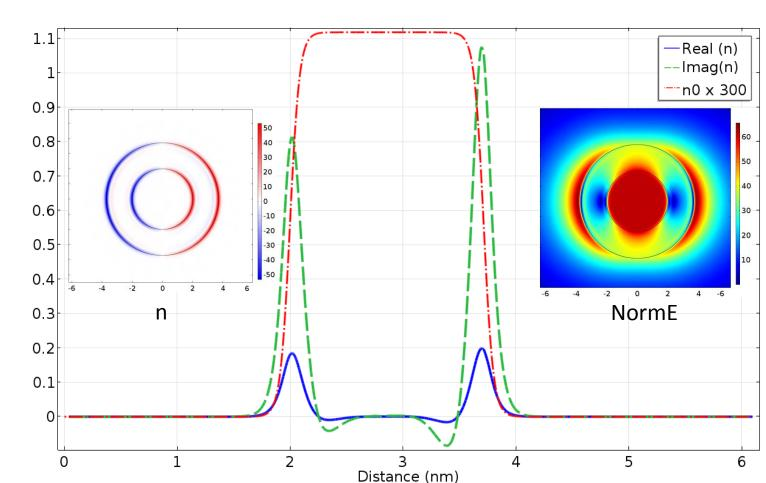








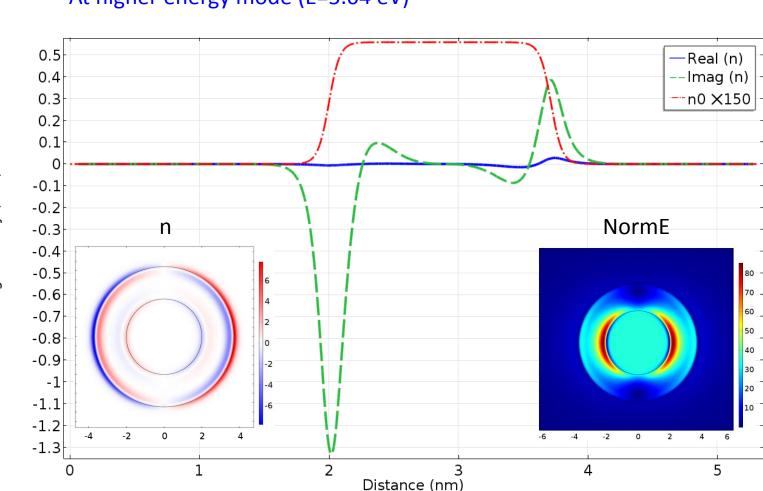




At lower energy mode (E=2.93 eV)







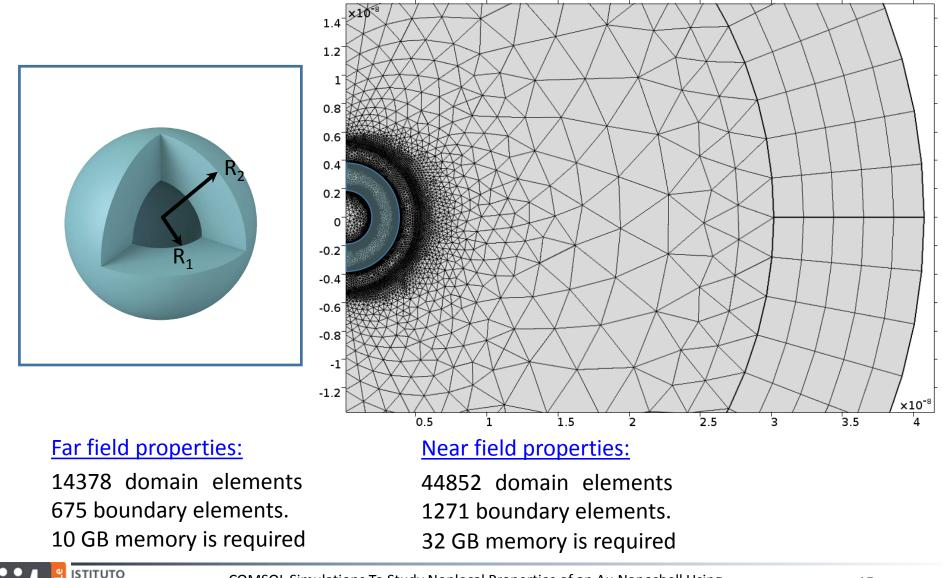
At higher energy mode (E=5.04 eV)

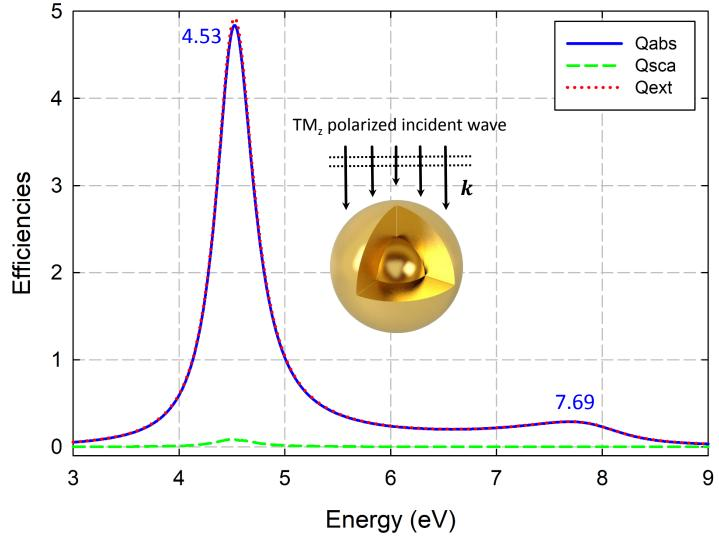




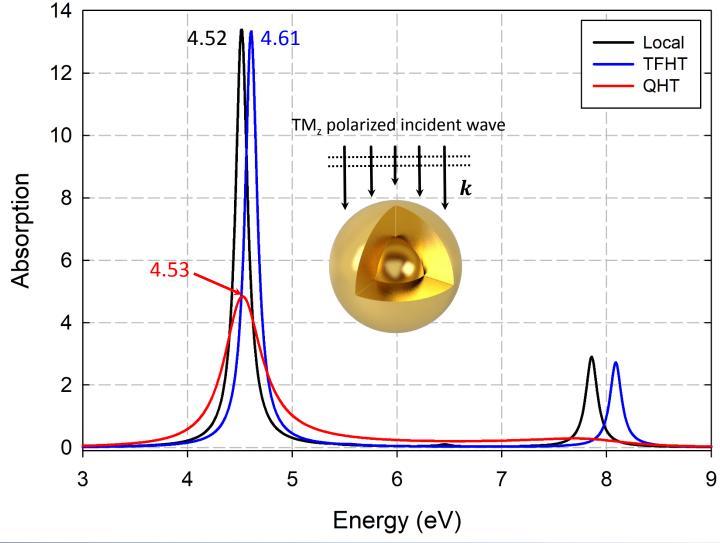
ITALIANO DI

TECNOLOGIA











- QHT method can describe the full range of effects going from the nonlocal/spill-out effect up to retardation effects.
- We have implement the method using 2.5D technique which allows to efficiently compute the absorption spectra of the axisymmetric structures by remarkably reducing the computational load.
- FEM allows us to use different type of mesh for a geometry. We used a rough mesh in the continuous domain and a fine mesh at the metallic surface/boundaries.
- We found that Lagrange elements work pretty well in the domain where fields are continuous and they give much more "stable" solutions.



